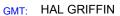


MONTHLY MEMBERSHIP PROGRESS REPORT

District 26 M2

Results as of: 2/29/2016

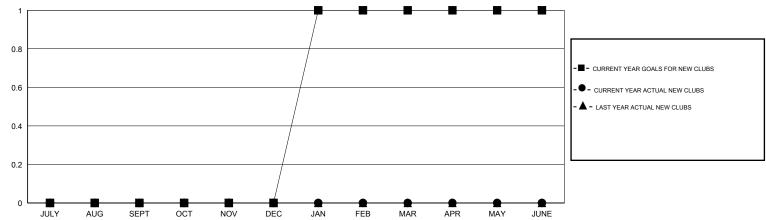


LOCATION MISSOURI

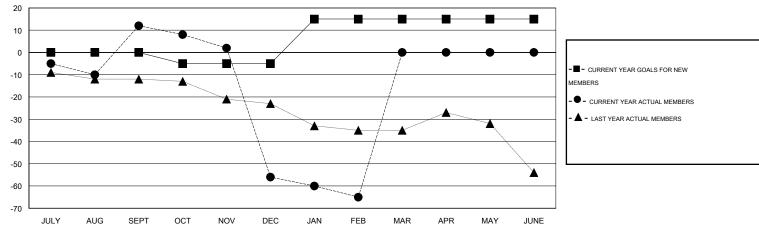
GMT CA 1

		Clubs			Members				
	RESUI	TS FOR 2015-2016			RESULTS FOR 2015-2016				
QUARTER	NEW CLUB GOAL	NEW CLUBS	DROPPED CLUBS	NET GAIN/LOSS	QUARTER	NEW MEMBER GOAL	CHARTER AND NEW MEMBERS ADDED	DROPPED MEMBERS	NET GAIN/LOSS
JULY/AUG/SEPT	0	0	1	-1	JULY/AUG/SEPT	0	50	38	12
OCT/NOV/DEC	0	0	1	-1 0	OCT/NOV/DEC	-5 20	31 13	99 22	-68 -9
JAN/FEB/MAR APR/MAY/JUNE	0	0	0	0	JAN/FEB/MAR APR/MAY/JUNE	0	0	0	0

GOALS AND ACTUAL NEW CLUBS CUMULATIVE







DROPPED CLUBS: 2 DROPPED MEMBERS		25 CLUBS OF 43 ADDED 1 OR MORE NEW MEMBERS	GENDER DISTRIBU MALE FEMALE	TION 1,051 (72.83%) 392 (27.17%)	
DECEASED	18	CLICK HERE FOR HEALTH			298
CLUB CANCELLED	0	ASSESSMENT DATA	FAMILY UNIT MEMBERS		
OTHER	138		HEAD OF HOUSEHOLD		144
TOTAL	156		NON-HEAD OF HOUSEHOLI	154	